# Introducing Cuts into Top-down Search: A New Way to Check Tree Inclusion

Yangjun Chen

Department of Applied Computer Science, University of Winnipeg, Canada.

## Abstract

The ordered tree inclusion is an interesting problem, by which we will check whether a pattern tree *P* can be included in a target tree *T*, where the order of siblings in both *P* and *T* is significant. In this paper, we propose an efficient algorithm for this problem. Its time complexity is bounded by  $O(|T| \cdot \log h_P)$  with O(|T| + |P|) space being used, where  $h_P$  represents the height of *P*. Up to now the best algorithm for this problem needs  $\Theta(|T| \cdot |leaves(P)|)$  time [1], where leaves(*P*) stands for the set of the leaves of *P*.

Keywords: tree matching, tree inclusion, top-down tree search.

## **1** Introduction

Let T be a rooted tree. We say that T is *ordered* and *labeled* if each node is assigned a symbol from an alphabet  $\Sigma$  and a left-to-right order among siblings in T is specified.

Technically, it is convenient to consider a slight generalization of trees, namely forests, which are defined to be a set of disjoint trees. A tree *T* consisting of a specially designated node root(T) = t (called the root of the tree) and a forest  $\langle T_1, ..., T_k \rangle$  (where  $k \ge 0$ ) is denoted as  $\langle t; T_1, ..., T_k \rangle$ . We also call  $T_j$  ( $1 \le j \le k$ ) a direct subtree of *t*, and denote the set of nodes and edges by V(T) and E(V), respectively. The *size* of *T* is denoted by |T|.

Let u, v be two nodes in T. If there is path from node u to node v, we say, u is an ancestor of v and v is a descendant of u. In this paper, by *ancestor* (*descendant*), we mean a proper ancestor (descendant), i.e.,  $u \neq v$ . We will use  $u \Rightarrow v$  to represent that u is a proper ancestor of v.

The ancestorship in a tree can be checked very efficiently by using a kind of tree encoding, which labels each node v in a tree with an interval  $I_v = [a_v, b_v]$ , where  $b_v$  denotes the rank of v in a *post-order* traversal of the tree. Here the ranks are assumed to begin with 1, and all the children of a node are assumed to be ordered and fixed during the traversal. Furthermore,  $a_v$  denotes the lowest rank for any node u in T[v] (the subtree rooted at v, including v). Thus, for any node u in T[v], we have  $I_u \subseteq I_v$  since the post-order traversal visits a node after all its children have been visited.

Let I = [a, b] be an interval. We will refer to a and b as I[1] and I[2], respectively.

**Lemma 1** For any two intervals *I* and *I*' generated for two nodes in a tree *T*, one of four relations holds:  $I \subset I', I' \subset I, I[2] < I'[1]$ , or I'[2] < I[1].  $\Box$ 

Based on Lemma 1, the left-to-right ordering of nodes can also formally be defined. A node *u* is said to be to the left of *v* if they are not related by the ancestor-descendant relationship and *v* follows *u* when we traverse *T* in preorder. Then, *u* is to the left of *v* if and only if  $I_u[2] < I_v[1]$ .

In the following, we use  $\prec$  to represent the left-to-right ordering. Also,  $v \leq v'$  iff  $v \leq v'$  or v = v'.

The following definition is due to [1].

**Definition 1** Let *F* and *G* be labeled ordered forests. We define an ordered embedding ( $\varphi$ , *G*, *F*) as an injective function  $\varphi$ : *V*(*G*)  $\rightarrow$  *V*(*F*) such that for all nodes *v*,  $u \in V(G)$ ,

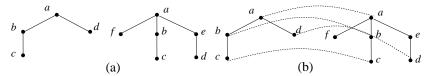
i)  $label(v) = label(\varphi(v))$ ; (label preservation condition)

ii)  $v \Rightarrow u$  iff  $\varphi(v) \Rightarrow \varphi(u)$ , i.e.,  $I_u \subset I_v$  iff  $I_{\varphi(u)} \subset I_{\varphi(v)}$ ; (ancestor condition)

iii)  $v \prec u$  iff  $\varphi(v) \prec \varphi(u)$ , i.e.,  $I_v[2] < I_u[1]$  iff  $I_{\varphi(v)}[2] < I_{\varphi(u)}[1]$ . (sibling condition)

If there exists such an injective function from V(G) to V(F), we say, F includes G, F contains G, F covers G, or say, G can be embedded in F.

Fig. 1 shows an example of an ordered tree inclusion.



**Figure 1**: (a) The tree on the left can be included in the tree on the right; (b) an embedding represented by the dashed lines.

Let *P* and *T* be two labeled ordered trees. An embedding  $\varphi$  of *P* in *T* is said to be *root-preserving* if  $\varphi(root(P)) = root(T)$ . If there is a root-preserving embedding of *P* in *T*, we say that the root of *T* is an occurrence of *P*.

Fig. 1(b) also shows an example of a root preserving embedding. According to [1], restricting to root-preserving embedding does not lose generality. In fact, the method to be discussed works top-down and always tries to find root-preserving subtree embeddings.

# 2 Main Idea

In this section, we discuss the main idea of our algorithm and show why this idea will lead to an optimal computational complexity.

The main idea of our algorithm consists in a mechanism called *cut checking* introduced into a top-down tree search to get rid of useless computations.

Let  $T = \langle t; T_1, ..., T_k \rangle$  ( $k \ge 0$ ) be a tree and  $G = \langle P_1, ..., P_q \rangle$  ( $q \ge 0$ ) be a forest. We handle *G* as a tree  $P = \langle v_G; P_1, ..., P_q \rangle$ , where  $v_G$  represents a virtual node, matching any node in *T*. Note that even though *G* contains only one single tree it is considered to be a forest. So a virtual root is added. Therefore, each node in *G*, except the virtual node, has a parent.

Consider a node v in  $G = \langle P_1, ..., P_q \rangle$  with children  $v_1, ..., v_k$ . We use a pair  $\langle [i, j], v \rangle$ , called an *interval* rooted at v, to represent an ordered forest  $\langle G[v_i], ..., G[v_j] \rangle$  made up of a series of subtrees rooted at  $v_i, ..., v_j$ , respectively. Especially,  $\langle [1, i], v \rangle$  (or simply denoted as  $\langle i, v \rangle$ ) represents an ordered forest containing the first *i* subtrees of v:  $\langle G[v_1], ..., G[v_i] \rangle$ . If v is  $v_G$ , or a node on the left-most path in  $P_1$ ,  $\langle i, v \rangle$  is called a *left-corner* of G [6]. Obviously,  $\langle i, v_G \rangle$  is a left-corner, representing the first *i* subtrees in G:  $P_1, ..., P_i$ . So,  $\langle q, v_G \rangle$  stands for the whole G. In addition, we will use  $\overline{\langle i, v \rangle}$  to represent the forest  $\langle G[v_{i+1}], ..., G[v_k] \rangle$ , referred to as the complement of  $\langle i, v \rangle$ . When it is clear from a context, we may use  $\langle G[v_i], ..., G[v_j] \rangle$  and  $\langle [i, j], v \rangle$  interchangeably without causing any confusion. Let u be a node on the left-most path in  $P_1$ . Let  $\langle i, v \rangle$  be a left-corner of  $G = \langle P_1, ..., P_q \rangle$ . If v = u, we say that  $\langle i, v \rangle$  and u are *level-equal*, denoted as  $\langle i, v \rangle \propto u$ . Then,  $\langle i, v \rangle \propto u$  represents that  $\langle i, v \rangle$  is higher than or level-equal to u.

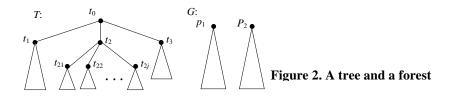
In particular, we will use  $A(T, G) = \langle i, v \rangle$  to represent a checking of G against T, returning a left-corner  $\langle i, v \rangle$  in G with the following properties:

- If i > 0 and v is not the left-most leaf node, it shows that
  - the first *i* subtrees of *v* can be embedded in *T*;
  - for any  $i' > i, \langle i', v \rangle$  cannot be embedded in *T*; and
  - for any v's ancestor u on the left-most path in G, there exists no j > 0 such that <j, u> is able to be embedded in T.
- If *i* = 0 or *v* is the left-most leaf node of *G* (denoted as ρ(*G*)), it indicates that no left-corner of *G* can be embedded in *T*.

In this sense, we say,  $\langle i, v \rangle$  is the *highest* and *widest* left-corner which can be embedded in *T*.

Now we consider a tree *T* and a forest *G* shown in Fig. 2, in which each node in *T* is identified with  $t_i$ , such as  $t_1$ ,  $t_2$ ,  $t_{11}$ , and so on; and each node in *G* is identified with  $p_j$ . Besides, each subtree rooted at  $t_i$  ( $p_j$ ) is represented by  $T_i$  (resp.  $P_j$ ).

In order to check whether T includes  $G = \langle P_1, P_2 \rangle$ , we can first check whether  $T_1$  includes G. That is, we will perform a recursive call as follows:



 $A(T, <P_1, P_2>) \to A(T_1, <P_1, P_2>).$ 

Assume that  $A(T_1, \langle P_1, P_2 \rangle)$  returns  $\langle i, v \rangle$ . We may have one of three cases:

Case 1:  $< i, v > = < 2, v_G >$ .

Case2:  $\langle i, v \rangle = \langle 1, v_G \rangle$ .

Case 3:  $v \neq v_G$ , but a node on the left-most path in  $P_1$ . That is,  $T_1$  contains only a left-corner not higher than  $p_1$ .

In Case 1,  $T_1$  contains G. In Case 2,  $T_1$  contains only  $P_1$ , and we will call  $A(T_2, \langle P_2 \rangle)$  in a next step. In Case 3, we will continually check whether  $T_2$  alone is able to include G (by calling  $A(T_2, \langle P_1, P_2 \rangle)$ ). This time, however, we will use v (from  $\langle i, v \rangle$ ) to control the working process to cut off part of computation once we find that it cannot lead to a left-corner higher than v. It is because such a computation will not make any contribution to the final result due to the following operations to be conducted.

Assume that  $A(T_2, \langle P_1, P_2 \rangle)$  returns  $\langle i', v' \rangle$  with v = v' or  $v \Rightarrow v'$ . Then, in a next step, we will check  $T_3$  against  $\langle P_1, P_2 \rangle$  by calling  $A(T_3, \langle P_1, P_2 \rangle)$ . If its return left-corner is higher than v, then we will use this left-corner as the return value of  $A(T, \langle P_1, P_2 \rangle)$ . Then,  $\langle i', v' \rangle$  will not be used. If its return left-corner is not higher than v, we will make a *supplement checking* of  $\langle T_2, T_3 \rangle$  against  $\overline{\langle i, v \rangle}$  to see whether  $\langle T_2, T_3 \rangle$  is able to embed some subtrees in  $\overline{\langle i, v \rangle}$ . Assume that  $\langle T_2, T_3 \rangle$  embeds the first j subtrees in  $\overline{\langle i, v \rangle}$ . Then, the return value of  $A(T, \langle P_1, P_2 \rangle)$  should be  $\langle i + j, v \rangle$ . In this case,  $\langle i', v' \rangle$  will not be used, either, according to the following analysis:

If  $v \Rightarrow v'$ , or v = v' but  $i' \le i$ ,  $\langle i', v' \rangle$  is obviously useless for the final result. However, even if v = v' with i' > i, it is still useless since in this case there is definitely an integer  $j \ge i' - i$  such that  $\langle T_2, T_3 \rangle$  embeds the first j subtrees in  $\overline{\langle i, v \rangle}$ , and the supplement computation will find this embedding.

The above discussion shows that if  $A(T_2, \langle P_1, P_2 \rangle)$  cannot return a left-corner higher than v, the corresponding work is futile and should be avoided. However, avoiding the whole work seems not possible. Yet we can really effectively block a significant part of the useless computation by using the partial results obtained in the previous steps.

We refer to a node which is used to eliminate useless work as a *cut*. With respect to cuts, two issues have to be addressed: (i) how a cut is transferred between two consecutive recursive calls of the *A*-function; and (ii) how a cut is checked during an execution of the *A*-function, which will be specified in the next section where the whole algorithm will be discussed.

# **3 Algorithm**

In this section, we present our algorithm to check a tree T (=  $\langle t; T_1, ..., T_k \rangle$ ) against a forest G (=  $\langle P_1, ..., P_q \rangle$ ), by which for the purpose of optimality, a cut v is utilized. So, T, G, and v should be its input. For simplicity, it is denoted as A(T, G, v) and considered to be a variant of the A-function discussed in Section 2.

Initially, *v* is set to be  $\rho(G)$ , and therefore no cutting at the very beginning is in fact imposed. In addition, the algorithm works in a multiple recursive way in the sense that different kinds of recursive calls will be carried out in terms of different characteristics of inputs. First, as mentioned in the previous section, a simple-checking of cuts will be conducted to see whether  $p_1$ 's parent  $\Rightarrow v$ . If it is not the case, the algorithm will output <0,  $\rho(G)$ >. Otherwise, the checking will be conducted, by which two general cases need to be recognized:

In Case 1, we have  $G = \langle P_1 \rangle$ ; or  $G = \langle P_1, ..., P_q \rangle$  with q > 1, but  $|T| \leq |P_1| + |P_2|$ . In this case, what we can do is to check *T* against  $P_1$  since it is not possible for *T* to embed more than one subtree in *G*.

In Case 2, we have  $G = \langle P_1, ..., P_q \rangle$  with q > 1, and  $|T| > |P_1| + |P_2|$ . In this case, we will check  $\langle T_1, ..., T_k \rangle$  against the whole G since in this case we may have a sequence of subtrees  $T_{l_1}, ..., T_{l_m}$  with each being able to embed some subtrees in G. For this reason, we define two subfunctions:  $\alpha$ -function and  $\beta$ -

function, used to handle Case 1 and Case 2, respectively.

 $\alpha(T, P_1, v)$  returns  $P_1$ , or a highest and wildest left-corner in  $P_1$ , which can be embedded in T, higher than v. Otherwise, it returns <0,  $\rho(G)$ >. Similarly,  $\beta(T, G, v)$  returns a highest and wildest left-corner in G, embeddable in  $\langle T_1, ..., T_k \rangle$  and higher than v. Otherwise, it returns <0,  $\rho(G)$ >.

Here, our intention is quite straightforward: in Case 1 we will call  $\alpha(T, P_1, v)$  and in Case 2 we will call  $\beta(<T_1, ..., T_k>, G, v)$ . However, in Case 2, the return value <j, u> of  $\beta(<T_1, ..., T_k>, G, v)$  needs to be further checked as follows:

- If  $u \neq p_1$ 's parent, check whether label(t) = label(u) and j = d(u). If it is not the case, the return value of A(T, G, v) is the same as  $\langle j, u \rangle$ . Otherwise, the return value of A(T, G, v) will be set to  $\langle 1, u \rangle$ 's parent $\rangle$ .
- If  $u = p_1$ 's parent, the return value of A(T, G, v) is the same as  $\langle j, u \rangle$ , showing that *T* embeds  $\langle P_1, ..., P_j \rangle$ .

By using the  $\alpha$ -function and the  $\beta$ -function, the algorithm for A(T, G, v) can be described as in Fig. 3.

In the following, both the  $\alpha$ -function and  $\beta$ -function will be discussed in great detail.

-  $\alpha$ -function

In order to implement the  $\alpha$ -function, we need to associate each node v in G with a link to the left-most leaf node in G[v], denoted as  $\delta(v)$ , as illustrated in Fig. 4(a).

#### FUNCTION A(T, G, v)

input:  $T = \langle t; T_1, ..., T_k \rangle$ ,  $G = \langle P_1, ..., P_q \rangle$ . output: a left corner. begin 1 if  $p_1$ 's parent is not an ancestor of v then return <0,  $\rho(G)$ >; 2 **if**  $(q = 1 \text{ or } |T[t]| \le |G[p_1]| + |G[p_2]|)$ 3 **then** return  $\alpha(T, P_1, v)$ Figure 3. A-function **else**  $\leq j, u \geq := \beta(< T_1, ..., T_k \geq, G, v);$ 4 5 if  $v \neq p_1$ 's parent then if  $(label(t) = label(u) \land j = d(u)$  then return <1, u's 6 7 return <*j*, *u*>; parent>;

Let v' be a leaf node in G.  $\delta(v')$  is defined to be a link to v' itself. So in Fig. 4(a), we have  $\delta(v_1) = \delta(v_2) = \delta(v_3) = \delta(v_4) = v_4$ ,  $\delta(v_5) = \delta(v_6) = v_6$ ,  $\delta(v_7) = v_7$ , and  $\delta(v_8) = v_8$ . Denote by  $\delta^1(v')$  a set of nodes **x** such that for each  $v \in \mathbf{x} \ \delta(v) = v'$ . Then, in Fig. 4(a), we have  $\delta^1(v_4) = \{v_1, v_2, v_3, v_4\}, \ \delta^1(v_6) = \{v_5, v_6\}, \ \delta^1(v_7) = \{v_7\}, \text{ and } \delta^1(v_8) = \{v_8\}.$ 

Let  $p_1$  be the root of  $P_1$ . We also have  $\rho(G) = \delta(p_1)$ .

Let  $T = \langle t; T_1, ..., T_k \rangle$ ,  $G = \langle P_1, ..., P_q \rangle$ , and v be a node on the left-most path in  $P_1$ . In  $\alpha(T, P_1, v)$ , altogether seven different cases as listed in Fig. 4(b) should be checked.

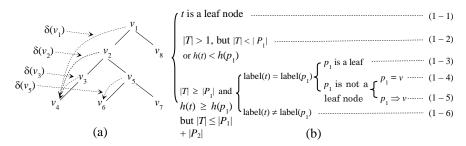


Figure 4.  $\delta(v)$  and different cases to be checked in  $\alpha$ -function

Obviously, in Case (1-1), where *t* is a leaf node, we will check whether  $label(t) = label(\delta(p_1) \text{ since } \delta(p_1) \text{ is the only left-corner which can possibly be covered by$ *t* $. If it is the case, return <1, parent of <math>\delta(p_1)$ >. Otherwise, return <0,  $\delta(p_1)$ >.

In Case (1-2), where |T| > 1, but  $|T| < |P_1|$  or  $h(t) < h(p_1)$ , we will make a recursive call  $A(T, <P_{11}, ..., P_{1j}>, v)$ , where  $<P_{11}, ..., P_{1j}>$  is a forest containing all the direct subtrees of  $p_1$ . The return value of  $A(T, <P_{11}, ..., P_{1j}>, v)$  is used as the return value of  $\alpha(T, P_1, v)$ . It is because in this case, *T* is not able to embed the whole  $P_1$ . So we will try to find whether *T* is able to embed a left-corner within  $<P_{11}, ..., P_{1j}>$ .

In Case (1-3), where  $|T_1| \ge |P_1|$ ,  $h(t) \ge h(p_1)$  (but  $|T| \le |P_1| + |P_2|$ )),  $p_1$  is a leaf node and label(t) = label( $p_1$ ), we will simply return <1,  $p_1$ 's parent>. If  $p_1$  is not a leaf node, we have Case (1-4) or (1-5), depending on whether  $p_1 = v$  or  $p_1 \Rightarrow v$ . If  $p_1 = v$  (Case

1-4), we will call  $\beta(<T_1, ..., T_k>, <P_{11}, ..., P_{1j}>, p_{11})$ . Here, we have a vertical cut propagation and the cut is changed from  $v = p_1$  to  $p_{11}$ . If  $p_1 \Rightarrow v$  (Case 1-5), we will call  $\beta(<T_1, ..., T_k>, <P_{11}, ..., P_{1j}>, v)$  with the cut not updated. In both Cases 1-4 and 1-5, let <j, u> be the return value of the corresponding  $\beta$ -function call. We will further check whether  $j = d_{out}(u)$  and label(t) = label(u). If it is the case, the return value of  $\alpha(T, P_1, v)$  will be set to <1, u's parent>. Otherwise, it should be the same as <j, u>.

In Case (1-6), where  $|T| \ge |P_1|$ ,  $h(t) \ge h(p_1)$ , and  $label(t) \ne label(p_1)$ , we will call  $\beta(< T_1, ..., T_k >, < P_1 >, v)$  and the return value of this call will be used as the return value of  $\alpha(T, P_1, v)$ .

According to the above discussion, we give the formal algorithm for the  $\alpha$ -function in Fig. 5.

#### FUNCTION $\alpha(T, P_1, v)$

input:  $T = \langle t; T_1, ..., T_k \rangle, P_1 = \langle p_1; P_{11}, ..., P_{1i} \rangle$ . output: a left corner. begin 1 **if** (1-1) **then if**  $label(t) = label(\delta(p_1))$ 2. **then** return <1,  $\delta(p_1)$ 's parent> else return <0,  $\delta(p_1)$ >; 3. 4. **if** (1-2) **then** return  $A(T, <P_{11}, ..., P_{1j} >, v)$ ; 5. **if** (1-3) **then** return <1,  $p_1$ 's parent>; 6. **if** (1-4) or (1-5) **then** 7. if (1-4) then  $\langle j, u \rangle := \beta(\langle T_1, ..., T_k \rangle, \langle P_{11}, ..., P_{1i} \rangle, p_{11})$ else  $< j, u > := \beta(< T_1, ..., T_k >, < P_{11}, ..., P_{1i} >, v);$ 8. 9. if  $j = d_{out}(u)$  and label(t) = label(u)10. **then** return <1, *u*'s parent> **Figure 5.** α-function 11. else return  $\langle j, u \rangle$ ; 12. if (1-6) then return  $\beta(\langle T_1, ..., T_k \rangle, \langle P_1 \rangle, v)$ ; end

## - β-function

In comparison with the  $\alpha$ -function, the  $\beta$ -function is more interesting. It is designed to handle the general

Case 2. Let  $F = \langle T_1, ..., T_k \rangle$ ,  $G = \langle P_1, ..., P_q \rangle$ , and  $v \in \delta^1(\rho(G))$ . Denote by  $t_l$  the root of  $T_l$  (l = 1, ..., k). Denote by  $p_j$  the root of  $P_j$  (j = 1, ..., q). In  $\beta(F, G, v)$ , we will make a series of calls  $A(T_l, \langle P_{j_l}, ..., P_q \rangle, v_l)$ , where  $l = 1, ..., x \leq k, j_1 = 1, j_1 \leq j_2 \leq ... \leq j_x \leq q$ , and  $v_1 = v$ , controlled as follows.

- 1. Two index variables l, j are used to scan  $T_1, ..., T_k$  and  $P_1, ..., P_q$ , respectively. (Initially, l is set to 1, and j is set to 0.) They also indicate that  $\langle P_1, ..., P_j \rangle$  has been successfully embedded in  $\langle T_1, ..., T_l \rangle$ .
- 2. Let  $\langle i_l, u_l \rangle$  be the return value of  $A(T_l, \langle P_{j+1}, ..., P_q \rangle, v_l)$ . If  $u_l = p_{j+1}$ 's parent, set *j* to *j* + *i*<sub>l</sub> and  $v_{l+1}$  to  $p_j$ . Otherwise, *j* is not changed. Set *l* to *l* + 1 and  $v_{l+1}$  to *higher*{ $u_l, v_l$ }. Go to (2).

- 3. The loop terminates when all  $T_i$ 's or all  $P_j$ 's are examined.
- 4. If j > 0 when the loop terminates,  $\beta(F, G, v)$  returns  $\langle j, p_1 \rangle$ 's parent>, indicating that *F* contains  $P_1, ..., P_j$ . Otherwise, j = 0, indicating that even  $P_1$  alone cannot be embedded in any  $T_i (l \in \{1, ..., k\})$ . However, in this case, we need to continue looking for a highest and widest left-corner  $\langle i, u \rangle$  in  $P_1$ , which can be embedded in *F*. This can be done as follows.
  - i) Let  $\langle i_1, u_1 \rangle$ , ...,  $\langle i_k, u_k \rangle$  be the return values of  $A(T_1, \langle P_1, ..., P_q \rangle, v_1)$ , ...,  $A(T_k, \langle P_1, ..., P_q \rangle, v_k)$ , respectively. Since j = 0, each  $u_i, v_i \in \delta^{-1}(\rho(G))$  (l = 1, ..., k).
  - ii) If each  $i_l = 0$ , the return value of  $\beta(F, G, v)$  should be <0,  $\rho(G)$ >. Otherwise, there must be some  $u_l$ 's (higher than v) with  $i_l > 0$ . We call such a node a *non-zero point*. Find the first non-zero point  $u_f$  with children  $w_1, ..., w_s$  such that  $u_f$  is not a descendant of any other non-zero point. Then, we will check  $\langle T_{f+1}, ..., T_k \rangle$  against  $\langle P[w_{i_f+1}], ..., P[w_s] \rangle$ . This can be done by a recursive call  $\beta(\langle T_{f+1}, ..., T_k \rangle, \langle P[w_{i_f+1}], ..., P[w_{i_f+y}] \rangle, w_{i_f+1})$ . Let y be a number such that  $\langle P[w_{i_f+1}], ..., P[w_{i_f+y}] \rangle$  can be embedded in  $\langle T_{f+1}, ..., T_k \rangle$ . The return value of  $\beta(F, G, v)$  should be set to  $\langle i_f + y, u_f \rangle$ .  $\Box$

In the above process, (1), (2) and (3) together are referred to as a *main computation* while (4) alone as a *supplement computation*.

Also, special attention should be paid to the condition under which a supplement computation is conducted:

- j = 0, and
- there exists at least non-zero point, which is higher than v.

We refer to this condition as the *supplement checking condition* (*SCC*-condition for short). We also notice that in a supplement computation no further supplement computation will be carried out due to the way the cut for this is set, by which the cut is set to be the root of the first subtree of the forest to be checked. This will effectively block any supplement computation with a supplement computation.

In terms of the above discussion, we give the formal algorithm for the  $\beta$ -function in Fig. 6, which is in fact an extension of the *bottom-up* process given in [2, 3], but with the cuts integrated into the process to control the supplement computation.

In the above algorithm, we have two *while*-loops: one from line 2 to 7 and the other from line 12 to 15. In the first *while*-loop, we do the main computation to find a largest *j* such that  $\langle T_1, ..., T_k \rangle$  embeds  $\langle P_1, ..., P_j \rangle$ . In this process, by the first *A*-function call we have a vertical cut propagation while by the subsequent *A*-function calls the cuts are horizontally propagated.

In the second *while*-loop, the *supplement computation* will be conducted. However, this is done only when the *SCC*-condition is satisfied. FUNCTION  $\beta(F, G, v)$ 

input:  $F = \langle T_1, ..., T_k \rangle$ ,  $G = \langle P_1, ..., P_q \rangle$ . output: a left corner. begin 1 l := 1; j := 0; u := v; f := 0;2 while  $(j < q \text{ and } l \leq k)$  do (\*main checking\*)  $\langle i_l, u_l \rangle := A(T_l, \langle P_{j+1}, ..., P_q \rangle, u)$ 3 4 **if**  $(u_l = p_1)$ 's parent and  $i_l > 0$ ) **then**  $\{j := j + i_l; u := p_j\}$ 5 else if  $(u_l \text{ is an ancestor of } u \text{ and } i_l > 0)$ then  $\{u := u_l; f := l;\}$ 6 7 l = l + 1;8 **if** j > 0 **then** return  $\langle j, p_1 \rangle$ 's parent $\rangle$ ; 9 if f = 0 then return <0,  $\delta(p_1)$ >; 10 let  $w_1, ..., w_s$  be the children of  $u_f$ ; (\*supplement checking\*) 11  $l := f + 1; j := i_f$ ; 12 while  $(j \le s \text{ and } l \le k)$  do  $\langle i_l, v_l \rangle := A(T_l, \langle G[w_{i+1}], ..., G[w_s] \rangle, w_{i+1});$ 13 14 if  $(v_l = v_f \text{ and } i_l > 0)$  then  $j := j + i_l$ ; 15 l := l + 1;**Figure 6.** β-function 16 return  $\langle j, u_f \rangle$ ; end

Finally, we point out that corresponding to a  $\alpha$ -function call we may have more than one  $\alpha$ -function calls (see line 4), by which a node *t* is checked against more than one node along a left-most path in *G* to find a node *p* in a subtree rooted at a certain node in *G* (see line 4 in  $\alpha$ ()) such that  $|T[t]| \ge |G[p]|$  and  $h(t) \ge$ h(p). This process can be trivially improved by storing each left-most path in a sorted array and using a binary search.

## **4** Conclusion

In this paper, a new algorithm is proposed to solve the ordered tree inclusion problem. It requires only  $O(|T| \cdot \log h_P)$  time and O(|T| + |P|) space, where *T* and *P* are a target and a pattern tree (forest), respectively; and  $h_P$  is the height of *P*.

## References

- P. Bille and I.L. Gørtz, The Tree Inclusion Problem: In Linear Space and Faster, *ACM Transaction on Algorithms*, Vol. 7, No. 3, Article 38, July 2011, pp. 38:1-38:47.
- [2] Y. Chen and Y.B. Chen, A New Tree Inclusion Algorithm, *Information Processing Letters* 98(2006) 253-262, Elsevier Science B.V.
- [3] Y. Chen and Y.B. Chen, A Time and Space Efficient Algorithm for Tree Inclusion Problem, in: Proc. International Conference on Future Communication, Information and Computer Science (FCICS 2014), Beijing, China, May 22-23, 2014.